TRANSIT APPLICATION

WALKWAYS AND CONNECTIONS (WC1)











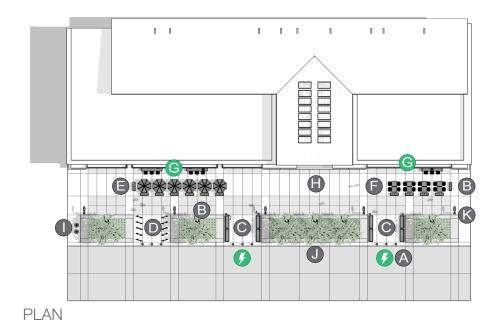


PLACE: WALKWAYS AND CONNECTIONS

Walkways and connections provide safe, convenient, and comfortable pedestrian transitions between transit stations and surrounding areas.

PRIMARY INSIGHT: REDUCE STRESS

Providing settings that stimulate moments of respite and relaxation reduces stress for travelers and commuters.

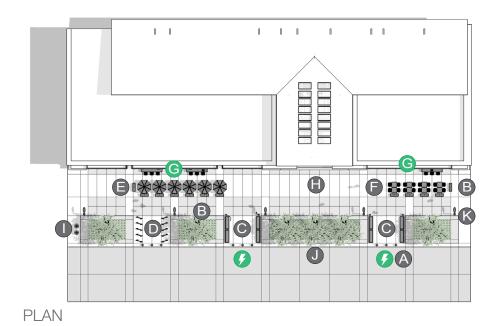




ELEVATION

ELEMENTS, ATTRIBUTES, AND USER EXPERIENCE

- A Small seating oases are positioned away from the main walkway, safely bounded by elevated landscaping and illuminated Sentinel bollards.
- Sorella planters add color near storefronts, offer a stress-reducing connection to nature, and provide a welcoming boundary around the periphery of outdoor dining areas.
- Stay benches with backs provide comfortable face-to-face seating to enhance social interactions.
- Loop bike racks are positioned in a secure location off the pedestrian walkway.
- Catena tables with Verona chairs and Equinox umbrellas provide a shaded, relaxing dining experience.
- Parc Centre tables and Parc Centre chairs offer a casual seating area for respite.
- GO OutdoorTables with Chipman stools give the commuter a comfortable off-path break while still staying powered with USB and GFCI outlets.

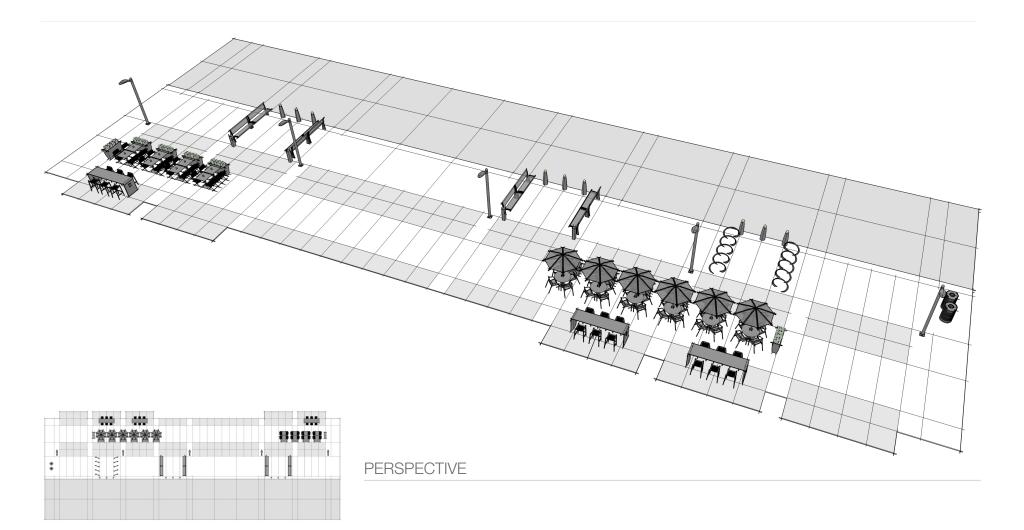




ELEVATION

ELEMENTS, ATTRIBUTES, AND USER EXPERIENCE (CONTINUED)

- Generously scaled walkways provide ample space for pedestrians and cyclists in addition to seating areas in front of cafés and restaurants.
- Chase Park litters provide attractive options to conceal and recycle waste.
- Plentiful landscaping stimulates visual senses and connects people with nature for rejuvenation.
- Signal pedestrian lighting is scaled to safely and effectively illuminate walkways throughout the day and night.
- Outdoor charging stations adjacent to benches, tables and chairs provide convenient access to power and USB charging.



PLAN

TRANSIT

WC1

landscapeforms.com

landscapeforms*